
# REACTIVE POWER



# **SELECTION GUIDE**

M100-XA1 Single phase M100-XA2 3 phase 3 wire balanced load M100-XA3 3 phase 4 wire balanced load M100-XA4 3 phase 3 wire unbalanced load M100-XA5 3 phase 4 wire unbalanced load M100-XA6 3 phase 3 wire unbalanced load M100-XA7 3 phase 3 wire balanced load internally

reversed C.T.s

#### TYPICAL APPLICATIONS

The M100-XA series measure reactive power in single, 3 phase 3 or 4 wire balanced and unbalanced systems. Using the time division multiplier circuit means that they can be used over a wide range of input waveforms. The D.C. Output signal is directly proportional to the instantaneous reactive power being measured.

Typical applications include the measurement of reactive power in switchboards, power stations and generating sets etc. The high isolation of 4kV as with all the M100 series, allows these VAr transducers to be connected to a variety of measuring and control devices and systems, such as analogue meters, PLC, computers, data loggers, digital instruments and telemetry systems.

Both auxiliary powered and self powered versions of each type are available, it is recommended to use an auxiliary powered version if the system being measured has voltage variations in excess of  $\pm$  20%.

#### TECHNICAL SPECIFICATION

INPUT

Rated value In 1 or 5 Amp C.T. connected

0.5-10 Amp direct connected

Rated value Un *57.8* < *600 volt* Power consumption <1 VA voltage

<0.2 VA current

0-125% Un auxiliary powered Working range

75-125% Un self powered

0-150% In

50 / 60 / 400 Hz Rated Frequency Overload continuous 4 x In 1.5 x Un 50 x In 2 x Un Overload for 1 sec.

OUTPUT

Rated value mA 0-1/5/10/20 & 4-20mA

Rated Value Volts 0-5 / 10 & 1-5 V

ADJUSTMENT

Zero  $\pm 2\%$ Span ± 10%

**AUXILIARY** 

A.C. Voltage 115 / 230 / 400 V (± 25% / 45-65

Hz/<2VA

24 / 48 / 110 V (± 20% / D.C. Voltage

galvanically isolated / <3W)

WEIGHT & CASE SIZE

M100-XA1,2,3,6,7 Approx. 0.6kg. 100mm case M100-XA4,5 Approx. 0.8kg 100mm case

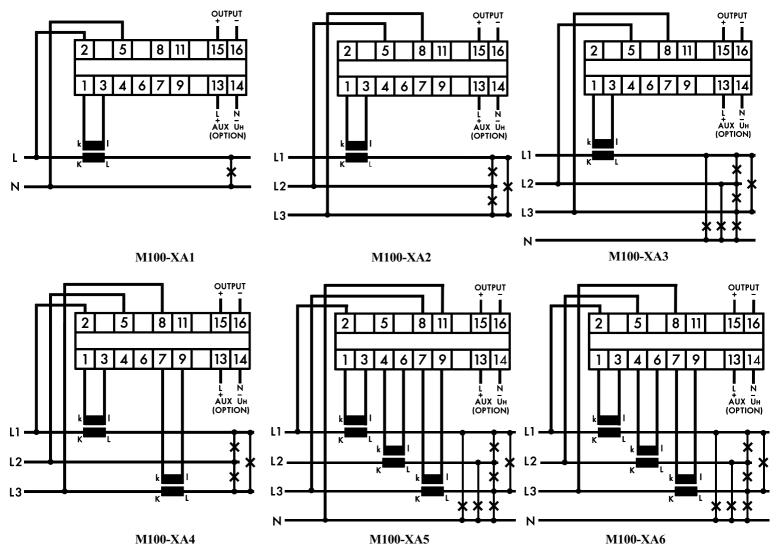
### ORDERING INFORMATION

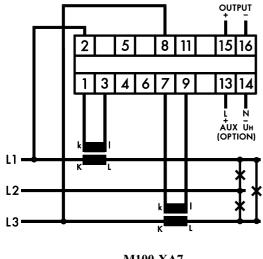
Product code I/P In Un O/P Range Aux. Freq. Opt. M100-XA4 400/5 400 0-20mA 300kVAr 120 60Hz

# **OPTIONS**

- 1. Non standard inputs / outputs only as far as technically acceptable.
- 2. A.C. Auxiliary in range 57.7 to 450 volts
- 3. Calibration at nominal Hz 35.....450Hz
- 4. Calibration at temperature other than 23°C

# REACTIVE POWER CONNECTION DIAGRAMS









# **GENERAL SPECIFICATIONS**

#### **ENVIRONMENTAL**

#### **ACCURACY**

Temperature coefficient

Working temperature
Functional temperature
Storage temperature
Temperature coefficient
Relative humidity
Class of climate

0 to +60 deg C -25 to +70 deg C -55 to +85 deg C 0.02% per deg C (100 ppm / °C) Stability 95% non condensing

HSE complying with DIN 40040 -3 complying with VDE/VDI

3540

Class ±0.2 % complying with IEC 688 Calibration temperature

0.01% / °C (100 ppm / °C)

0.05 % per annum non cumulative

<15 min

#### **OUTPUT**

Warm up time

**INSULATION** 

HF interference test

Test voltage 4kV RMS 50Hz 1min. between Input / Case / Auxiliary / Output Impulse test EMC 5kV transient complying

with IEC 801 / EN55020 EHF 2.5kV 1MHz complying

with IEC 255-4

Protection class II complying with IEC 348 BS 4753 / DIN 57411 /

VDE 0411

Rated value See individual product pages Load resistance mA <15 kOhm 1 mA(Unless otherwise <3 kOhm5mAstated) 10mA<1.5 kOhm 20mA< 0.75kOhm4-20mA < 0.75kOhm1, 5 & 10 volts > 1 kOhm Load resistance volts

(M100-VA1, VA3 only) 1, 5 & 10 volts > 50kOhm Load influence < 0.1 %

Ripple <0.5% peak-peak at full load <200 msec for 0-99 % at full load Response time Overload <2 x rated value at full load

< 27 VNo load voltage

# APPLIED STANDARDS

IEC 688 / BS 6253 / VDE/ General

VDI 2192

Safety BS EN61010

DIN 57411 / VDE 0411

ANSI C37

Surge withstand IEC 801 / EN 55020

ANSI C37-90a

RFI degree N complies with Radio screening

VDE 0875

EMCEmissions EN50081-2

Immunity EN50082-1

#### **ENCLOSURE**

Fixing Snap on to DIN rail 35 x 7.5 mm

complies with DIN-EN 50022

BS 5584

Any position Mounting

Case IP 50 / terminals IP 30 Enclosure Code Complies with IEC 529

BS 5490 DIN 40050

#### **APPROVALS**

cU.L. Approval File No E157034

# **CASE DIMENSIONS**

All Dimensions in mm

